

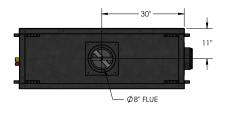
ACUCRAFT FIREPLACE SPEC SHEET

MODEL: A-SS-4-IO

SERIES: Signature

DIMENSIONS

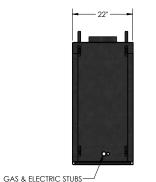
| Viewing Area: | 49"W x 20"H, Sealed or Open | |
|---------------|-----------------------------|--|
| Dimensions: | 60"W x 44 ¼2"H x 22"D | |



-2

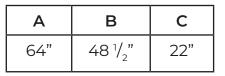
20

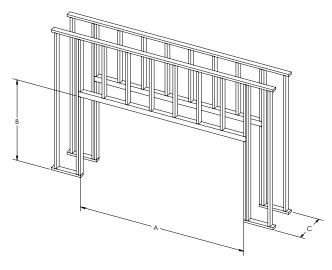
12"



> Ø8" INTAKE OPTION 2

FRAMING SPECIFICATIONS





> Acucraft Fireplaces Big Lake, MN Acucraft.com 888-317-6499 info@acucraft.com ©2020 Acucraft Fireplaces



ACUCRAFT FIREPLACE SPEC SHEET

MODEL: A-SS-4-IO SERIES: Signature

DESCRIPTION

Experience the Signature Series Difference.

The only open or sealed gas fireplaces on the market. With a Signature Series fireplace you will enjoy a frameless finish; the tallest, fullest flames available; and an open or sealed viewing area with our 10-Minute Conversion Kit options.

FEATURES & BENEFITS

- Viewing: Sealed (with glass) or open (no glass)
- Tallest Flames on the Market
- 5-Year Warranty on Acucraft's Ignition System
- Lifetime Warranty on the Firebox
- Commercial Grade Components
- Rigorous Testing Including: Functionality, Safety, ANSI Z21.50 with Label

- Simple Installation with Intake Location Options
- No Unsightly Vents
- Popular Customization Options
- Worldwide Shipping Direct to Your Job Site
- Designed & Manufactured in Minnesota, USA

SPECIFICATIONS

| Viewing Area: | 49"W | ′ × 20"H | BTUs/Hour: | 60,000 |
|------------------------|---|-------------------------------|------------------------|--------------------------|
| Fireplace Dimensions: | 60"W x 44 ¹ / ₂ "H x 22"D | | Combustion Air Intake: | 8" |
| Burner Length: | 4]" | | Type B Flue Size: | 8" |
| Min. Inlet Pressure: | 7" W.C. NG, 11" W.C. LP | | Max. Inlet Pressure: | 14" W.C. NG, 14" W.C. LP |
| Fuel Type: | Natural Gas or Propane | | Controls: | On/Off Switch |
| Power Venting: | Enervex RS12 | | Electrical: | 110V AC |
| Clearance to Combustib | les: | 2" Sides, 4" Height, 2" Depth | | |

| Clearance to Combustibles: | 2" Sides, 4" Height, 2" Depth | |
|----------------------------|---|--|
| Testing Standards: | ANSI Z21.50 | |
| Media Options: | 1/4" or 1/2" glass media, rock options, log set | |
| Interior Options: | Mesh, reflective panels, LED lighting | |
| Mantel Clearances: | tel Clearances: 12" top of face/trim, 6" off sides of face/trim | |

Acucraft Fireplaces Big Lake, MN Acucraft.com 888-317-6499 info@acucraft.com ©2020 Acucraft Fireplaces